

Series 573/583

The PTFE Whirly is of particular interest for applications in the chemical, pharmaceutical and food industries. It works with rotating solid jets and is suitable for use in corrosive environments. The slip-on connection has a 3-A certification and can be used in areas subject to particularly high hygiene requirements, such as contact with food.








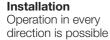
Material PTFE



Max. temperature 95 °C (versions for use with higher temperature (130 °C) on request)



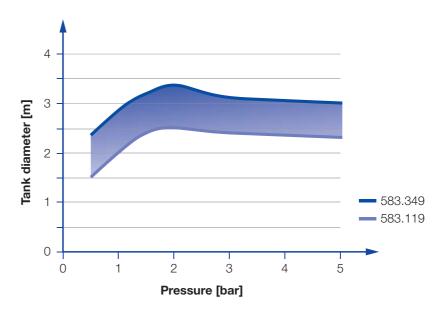






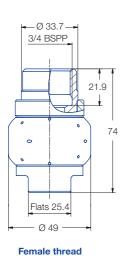
Filtration Line strainer with a mesh size of 0.3 mm/50 mesh

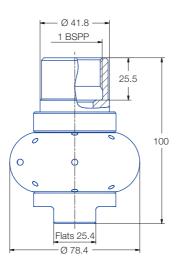




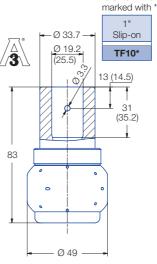
Overview of the tank diameter, depending upon the pressure of series 573/583



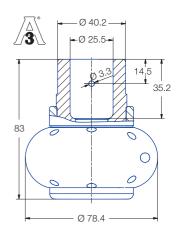




Female thread



Data in brackets refer to 1"-version



3/4" and 1" Slip-on connection (conforming to 3-A) Dimensions according to ASME-BPE (OD-tube)

1" Slip-on connection (conforming to 3-A) Dimensions according to ASME-BPE (OD-tube)

Spray angle			ering no.			E Ø	Ý [l/min]					
Å		Туре	Connection				[mm]	p [bar] (p _{max} = 6 bar)				tank ter [n
	R-clip		3/4 BSPP	1 BSPP	3/4" Slip-on	1" Slip-on		1	2	3	at 40 psi [US gal/ min]	Max. tank diameter [m]
270°	1)	583.116.55	AL	-	TF07	-	2.4	47	67	82	21	2.5
	2)	583.346.55	-	-	-	TF10	5.9	159	225	276	70	3.2
270°	1)	573.116.55	AL	-	TF07	-	2.4	47	67	82	21	2.5
360°	1)	583.119.55	AL	-	TF07	TF10*	1.8	41	58	71	18	2.4
	1)	583.209.55	AL	-	TF07	TF10*	3.5	71	100	122	31	2.5
	1)	583.269.55	AL	-	TF07	-	4.8	103	145	178	45	2.8
	2)	583.279.55	-	AN	-	TF10	3.7	106	150	184	47	3.0
	2)	583.349.55	-	AN	-	TF10	5.6	159	225	276	70	3.2

E = narrowest free cross-section · NPT on request * See drawing 3 for details

Information on operation

Туре

583.119.55.

Example

of ordering:

Operation with compressed air only for short-term usage. Operation above the recommended operating pressure has negative effects on the cleaning result and wear.

Connection

+ AL

			rotatinę

=

=

Ordering no.

583.119.55.AL

The maximum tank diameter shown above applies for the recommended operating pressure and is indicative only. The cleaning result is also affected by the type of soiling.

Slip-on information

- R-clip made of 316L SS is included (Ordering no.: R-clip 1: 095.013.17.06.60,
- R-clip 2: 095.013.17.06.61).
- Depending on diameter of the adapter the flow rate can increase due to leakage between connecting pipe and rotating cleaning nozzle.

